
The **South African SMME** & Side Hustle Entrepreneur

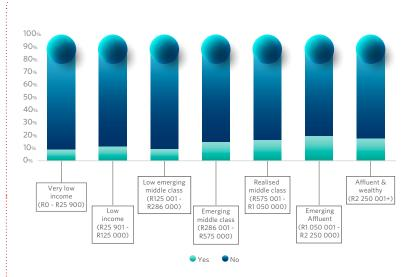
SMME ENTREPRENEUR LANDSCAPE IN NUMBERS.

- The SMME landscape is yet to recover to pre-COVID numbers.
- In Q3 2021 there were 2,404,564 SMMEs in South Africa.

SIDE HUSTLE ENTREPRENEUR LANDSCAPE IN NUMBERS

- In 2021, 2138 282 (11%) of households in SA acquire an additional income from a Side Hustle, a decrease from 14% in 2020
- A large portion (20%) of the Side Hustle entrepreneurs' businesses operate in the retail industry, where they source and sell goods independently.
- The highest concentration of Side Hustles (41%), from an income-earning perspective, is amongst the low-income households with a monthly income of R2 158 R10 416.
- Analysing Side Hustles within income groups, the largest proportion of households with a Side Hustle (20%) reside in the emerging affluent group with a monthly income between R87 500 - R208 333.





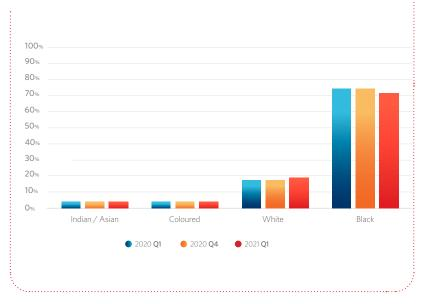
Source: Momentum / Unisa Household Finance Survey, 2022

SHIFT IN DEMOGRAPHICS OF ENTREPRENEURS:

The past two years has also seen a shift in the demographics of the SMME entrepreneur.

In that there was:

- An increase in entrepreneurs that have completed their secondary and tertiary education.
- A decrease in those with less than secondary education.
- A decline of 1.6% percentage points in the number of entrepreneurs aged between 15 to 34 and made up 24% of SMME owners in Q3 2021.
- In Q1 2022, 74% of all SMMEs were black-owned, a decrease from 75% in Q3 2020.



Source: Stats SA



